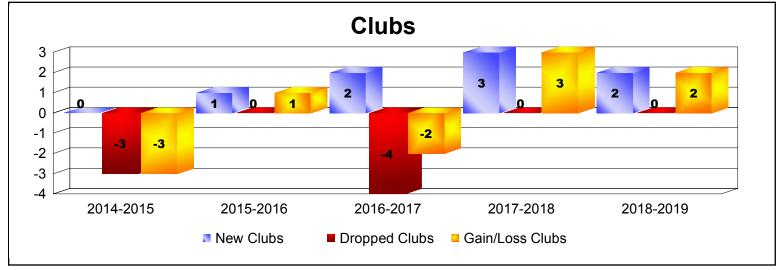
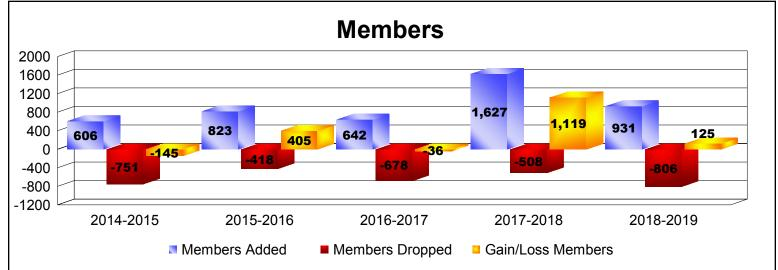
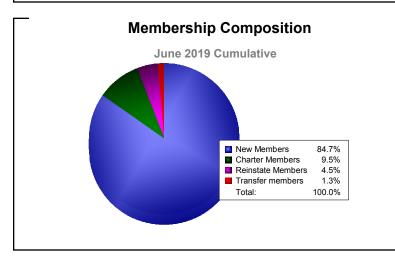
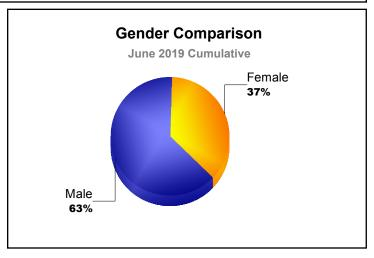
District 300C1 As of June 2019 Cumulative

| Year | New Clubs | Dropped Clubs | Gain/ Loss Clubs | New Members | Charter Members | Reinstate Members | Transfer Members | Total Member Added | Total Members Dropped | Gain/ Loss Members |
|-----------|--------------|------------------|------------------------|----------------|--------------------|----------------------|---------------------|--------------------------|-----------------------------|--------------------------|
| 2014-2015 | 0 | -3 | -3 | 531 | 7 | 57 | 11 | 606 | -751 | -145 |
| 2015-2016 | 1 | 0 | 1 | 660 | 112 | 36 | 15 | 823 | -418 | 405 |
| 2016-2017 | 2 | -4 | -2 | 476 | 88 | 64 | 14 | 642 | -678 | -36 |
| 2017-2018 | 3 | 0 | 3 | 1496 | 96 | 29 | 6 | 1627 | -508 | 1119 |
| 2018-2019 | 2 | 0 | 2 | 789 | 88 | 42 | 12 | 931 | -806 | 125 |
| Average | 2 | -1 | 0 | 790 | 78 | 46 | 12 | 926 | -632 | 294 |









MBR0065 Page 1 of 1 10/3/2019 3:08:39PM